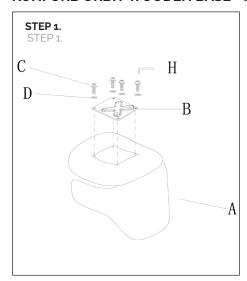
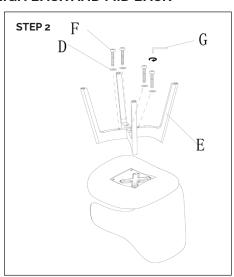
Assembly, Operating & Maintenance Instructions

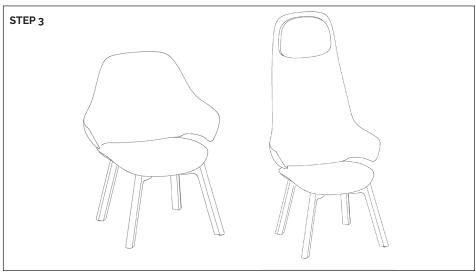


Attention: Please remove all items from the carton, and verify all pieces before assembly.

KONFURB ORBIT WOODEN BASE - HIGH BACK AND MID BACK







Parts List		
KEY	QTY	DESCRIPTION
Α	1	Seat
В	1	Underseat Plate
С	4	Screw M6x20
D	8	Spacer 8x17x2
Е	1	Wooden Base
F	4	Screw M8x60
G	1	Allen Key 6mm
Н	1	Allen Key 5mm

Care & Maintenance

GENERAL CARE

- To maintain the appearance of non-upholstered parts wipe the surface with a clean cloth dampened with a mild detergent solution.
- Do not remove any parts for separate cleaning.
- Do not saturate the fabric or interior with water or other cleaning liquids.
- Do not shampoo clean.
- · Do not clean with hot water extraction machine.
- · Do not clean with onsite drycleaning machine.
- $\boldsymbol{\cdot}$ Protect from direct sunlight, heat and weather.

FABRIC UPHOLSTERY CARE

- Wipe with a clean cloth dampened with a mild upholstery detergent solution.
- $\boldsymbol{\cdot}$ A soft bristle brush may be used to remove ingrained soil.
- · Spot clean as above.
- Treat spills and stains as soon as possible.
- Persistent stains may require treatment by a professional cleaner.
- · May be cleaned with dry powder cleaners.
- · Allow to dry thoroughly before reuse.

PU/PVC UPHOLSTERY CARE

- Wipe with a clean cloth dampened with a mild upholstery detergent solution.
- Use only vinyl care products suitable for upholstery vinyl and strictly in accordance with the manufacturer's instructions.
- Spot clean as above.
- $\boldsymbol{\cdot}$ Treat spills and stains as soon as possible.

Upholstery & Foam Specs*

FOAM

Flame Resistant: Ca117 Section A Part I & Section D Part II

UPHOLSTERY: FABRIC

Flame Resistance: Ca117 Section E Class I

UPHOLSTERY: PU/PVC

Flame Resistance: Ca117 Section E Class I

*This applies only to standard Konfurb stock. Any customer specified

Preventative Maintenance & Warning!

- $\boldsymbol{\cdot}$ Use this product only for seating one person at a time.
- Do not use this chair as a step stool/ladder
- Do not sit on any part of the chair except the seat.
 Do not use this chair on uneven floor surfaces.
- Do not interfere with the operating of the gas lift.
- Do not use chair unless all bolts, screws and knobs are tight.
- \bullet At least every six months check all bolts, screws and knobs to ensure they are tight.
- If any parts are missing, broken, damaged or worn do not use the product until repairs are made using factory authorised parts.
- · Dispose of packaging properly
- · Plastic bag is not a toy.
- Do not use plastic bag as a head covering as it may cause suffocation.
- Failure to follow these warnings could result in serious injury.



